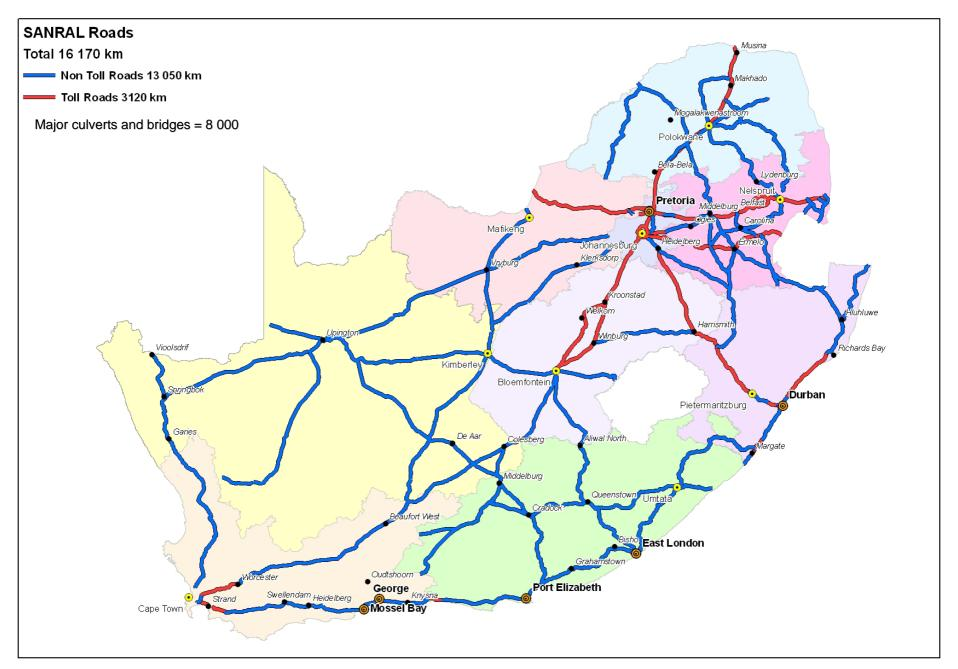


SANRAL Project Report

17th RPF Meeting14 May 2009L Kannemeyer







NATIONAL ROAD NETWORK (km)

b	Description		Non Toll	Agency Toll	ВОТ	Total
	Dual Carriageway		610	520	443	1 573
	4-Lane Undivided		11	299	240	550
111111111111111111111111111111111111111	2-Lane Single		12 429	1013	605	14 047
	Total		13 050	1 832	1 288	16 170
	% of SANRAL Network		81%	11%	8%	



Gauteng Freeway Improvement Project Extent

LANE ADDITIONS 185 km (2010) Phase 1

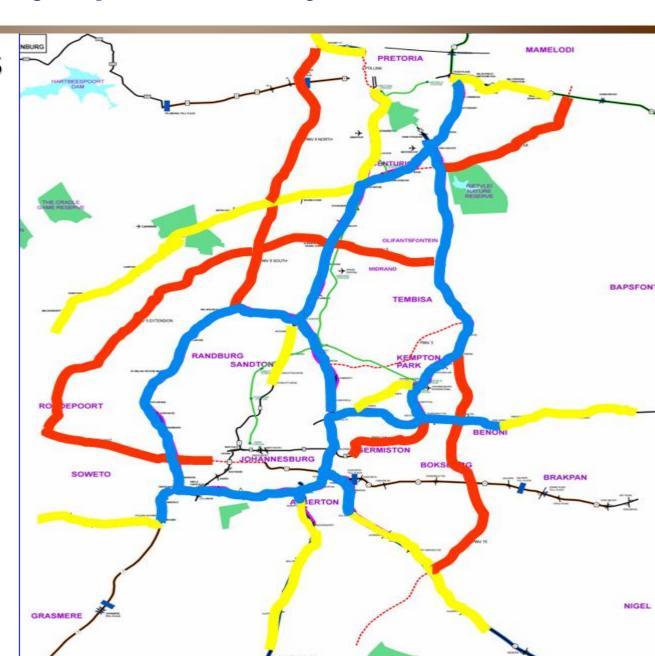
FUTURE UPGRADES:

(223 KM)

PLANNED NEW ROUTES:

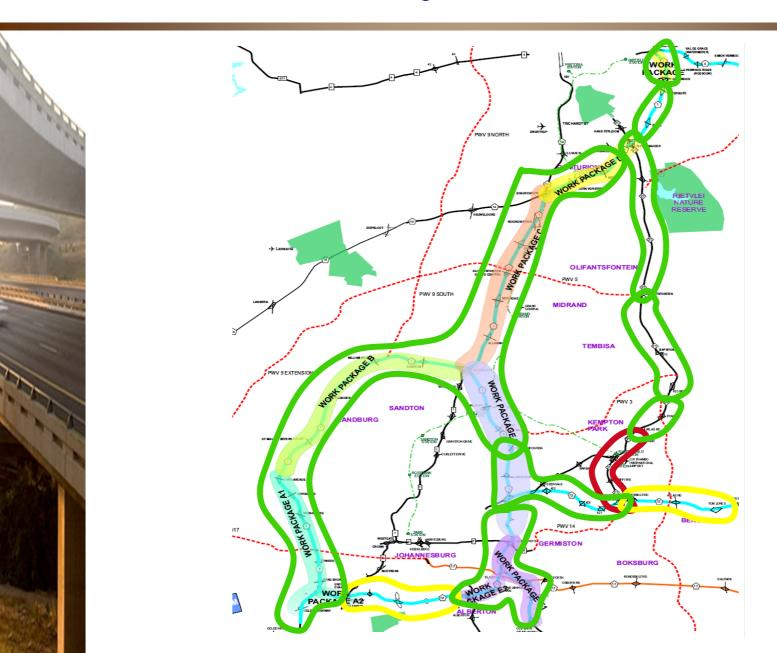
158 km

FINAL SCHEME: 561 KM





GFIP - Phase 1 Projects





Allandale Interchange








Lynnwood Interchange





Open Road Toll (ORT)





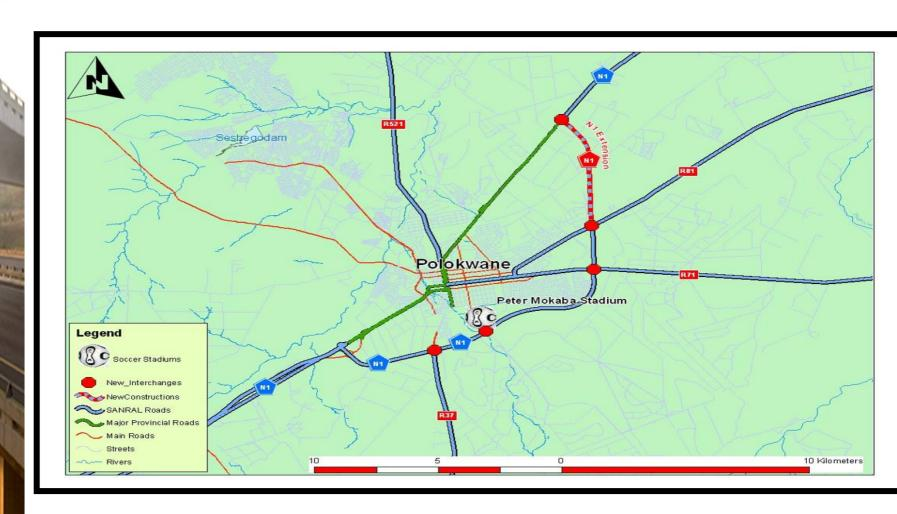








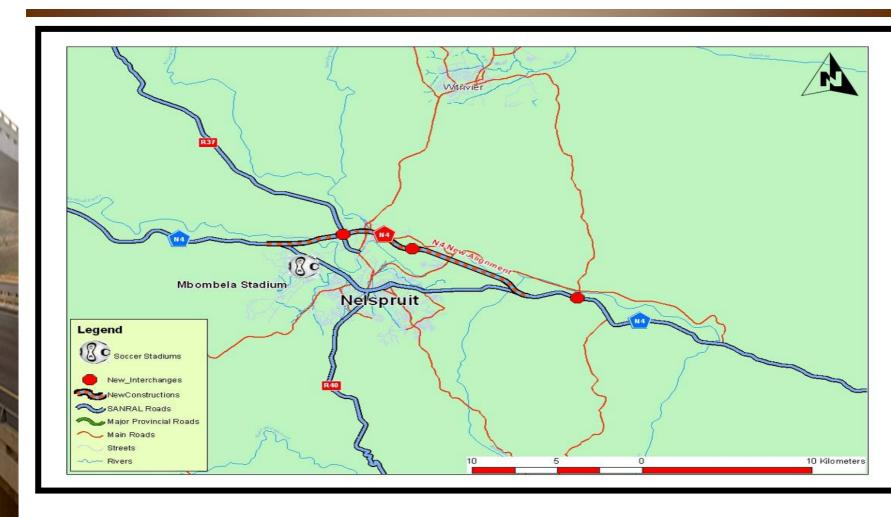
N1 Bypass Polokwane



- Construction of 6,5 km of new road
- Construction of interchanges on the existing ring road



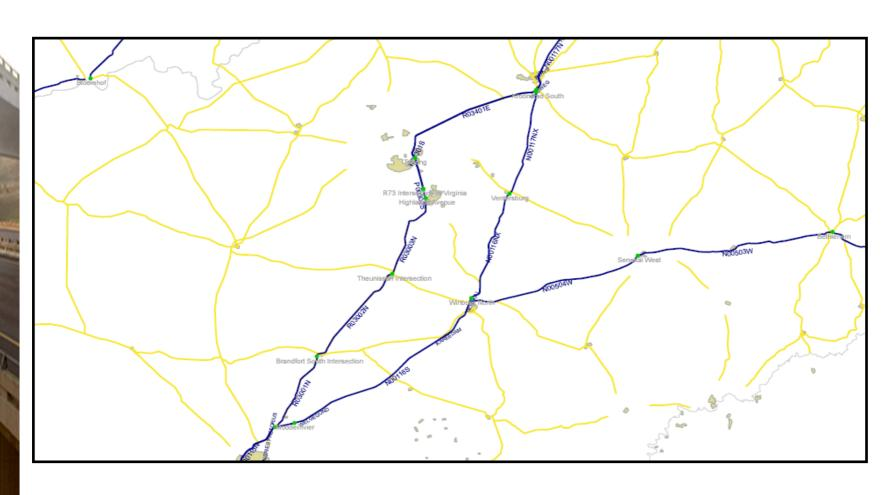
N4 Mbombela (Nelspruit) Bypass



- Construction of 20 km of new road
- Construction of interchanges on the existing ring road



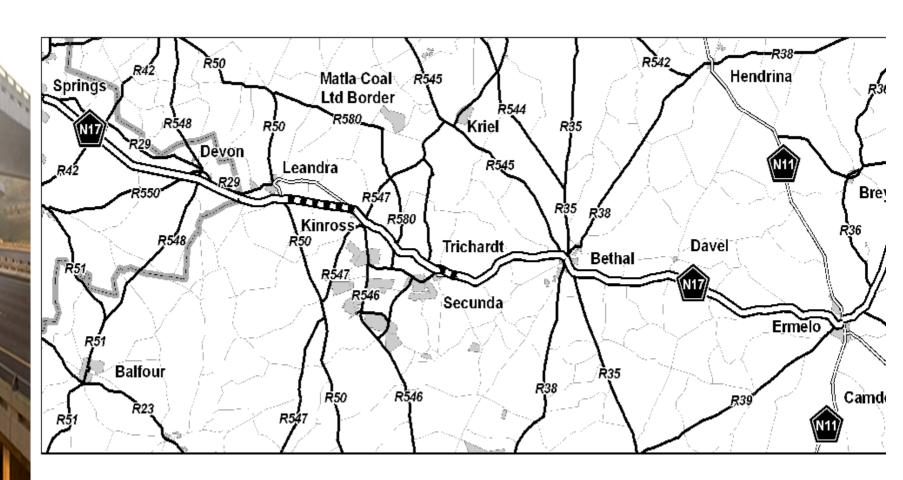
R30 Kroonstad to Bloemfontein



Upgrading of 140 km of existing road



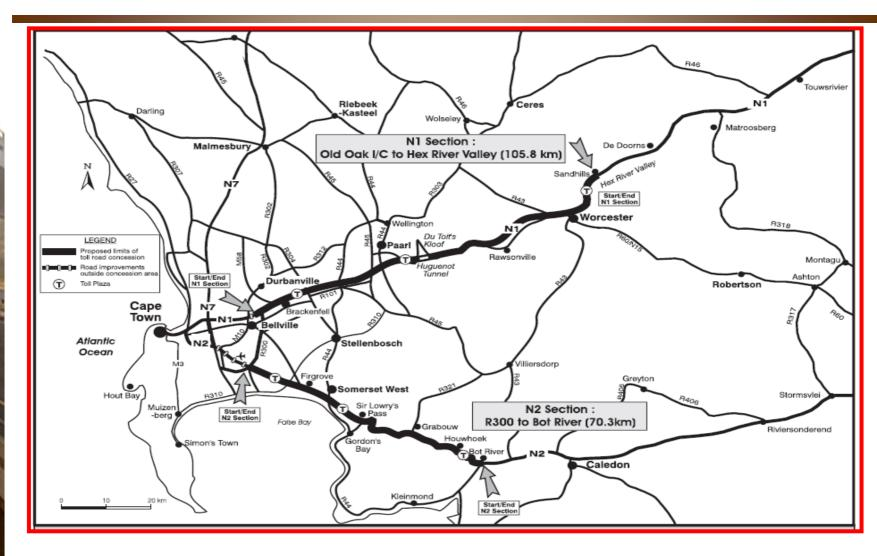
N17 Springs to Ermelo



- Construction of 16 km of new road
- Upgrading of 150 km of existing road.
- Construction of interchanges



N1/N2 Winelands (BOT)



- Construction of 7 km of new road
- Upgrading of 100 km of existing road.



N2 CUT-AND-COVER TUNNEL, WITH LANDSCAPING, THROUGH HELDERZICHT





N2 Wild Coast (BOT)



- Construction of 80 km of new road
- Upgrading of 480 km of existing road.
- Construction of 9 Major Bridges



SANRAL Expenditure Summary 2009 - 2011

Budget Category	No Projects	2009/10	2010/11	2011/12
Ad Hoc Maintenance	25	R 48,668,743	R 41,890,040	R 135,466,225
Routine Maintenance	126	R 1,141,636,500	R 1,252,592,676	R 1,175,425,372
Periodic Maintenance	91	R 758,718,639	R 1,316,888,979	R 1,241,498,960
Special Maintenance	37	R 403,549,090	R 600,172,613	R 522,201,397
Strengthening	93	R 2,843,599,725	R 3,898,890,919	R 4,063,170,682
Improvements	79	R 9,413,456,422	R 6,137,956,383	R 2,906,956,840
New Facilities	62	R 3,519,823,487	R 2,093,420,742	R 1,388,272,536
Totals	513	R 18,129,452,606	R 15,341,812,352	R 11,432,992,012