## Readiness for FIFA WC 2010

# Transportation Perspective

Hein Stander BKS (Pty) Ltd



### INTRODUCTION

- 1. Background
- 2. Lessons Confederations Cup 09

Readiness in four main areas

- 3. Stadia and immediate precincts
- 4. Roads projects
- 5. Other transport facilities
- 6. Transport operations, incl communication
- 7. Bottom line

# Photo of the week

George Veltchev submitted this photograph taken in the parking lot at Northgate shopping centre.



### 1. BACKGROUND: THE EVENT



- 32 teams
- 64 matches
- 31 days (11/6-11/7)
- ♦ 10 stadia
- 9 cities
- 375 000 int visitors on any one day

### THE EVENT

- Biggest international event ever for SA
- Once in a lifetime experience
- SA desired it now taking place in 7 months
- It enabled/accelerated infrastructure development of R billions
- Successful event is challenge/opportunity for total country
- Motivation/dedication of all citizens crucial
- Mr Blatter's score of 75% for Confed Cup is not good enough!


### 2010 TRANSPORT PLANNING

- DOT INTOP Sep 07
- Host Cities TOP's latest submissions Sep 09 feedback?
- Some provinces PTOP's
- FIFA visits presentations, feedback latest Sep 09
- Interaction FIFA/LOC, DOT, Provinces and Host Cities ad hoc since 07, presently more regular
- De-briefing of Confed Cup experience Aug/Sep 09
- DOT re-convened LTTT in Aug 09
- DOT 6 Nov 09 Feedback TOP's rated readiness ito TOP's to be discussed later in Nov


### 2. EXPERIENCE/LESSONS FROM CONFED CUP


- Better training required for all involved (volunteers, drivers, etc), improve quality of manpower
- Coordination between security and transport, also between levels of government lacking – sending out mixed messages
- Communication with public poor causing failures of transport operations communication protocol required
- Management of transport operations lacking infrastructure alone cannot deliver event
- Over reliance on P&R public transport focus for 2010
- Inadequate lighting main concern on security front

### **BEZ VALLEY**



# **ELLIS PARK PICK UP POINT**







### **FURTHER ISSUES FOR 2010**


- Information flow to international visitors
- Real test in 2010 will be regional transport intercity buses, air travel
- Testing of readiness should be performed
- Contingency plans developed
- Use ticket sales to verify expected demand
- Firm up on accommodation info
- Coordinate on all levels and between all role players

### 3. STADIA


- New/major revamped (Soccer City, Cape Town, Moses Mabhida, Port Elizabeth, Mbombela, Polokwane)
  - construction largely completed
  - inaugural events 1<sup>st</sup> quarter 2010
  - supporting services/facilities not yet in place everywhere
- Existing (Ellispark, Loftus, Mangaung, Rustenburg)
  - had Confed/other experience to build on









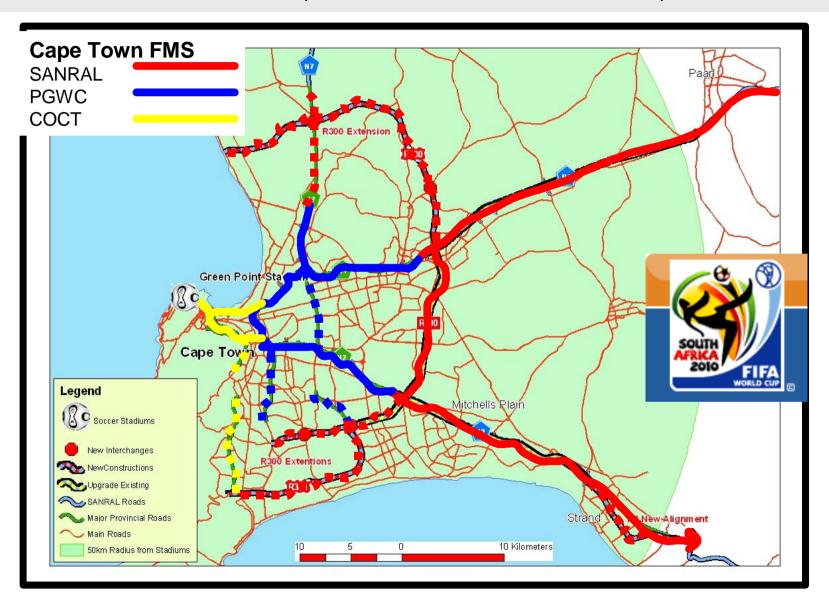




### 4. ROADS PROJECTS

- NDOT PTIS Funding
- SANRAL
- Provinces
- Host Cities

Freeways in the Cape Town Metropolitan Area. N1, N2, M3, M5, N7, R300. (SANRAL, PGWC and COCT)



### **GFIP EXTENT:**

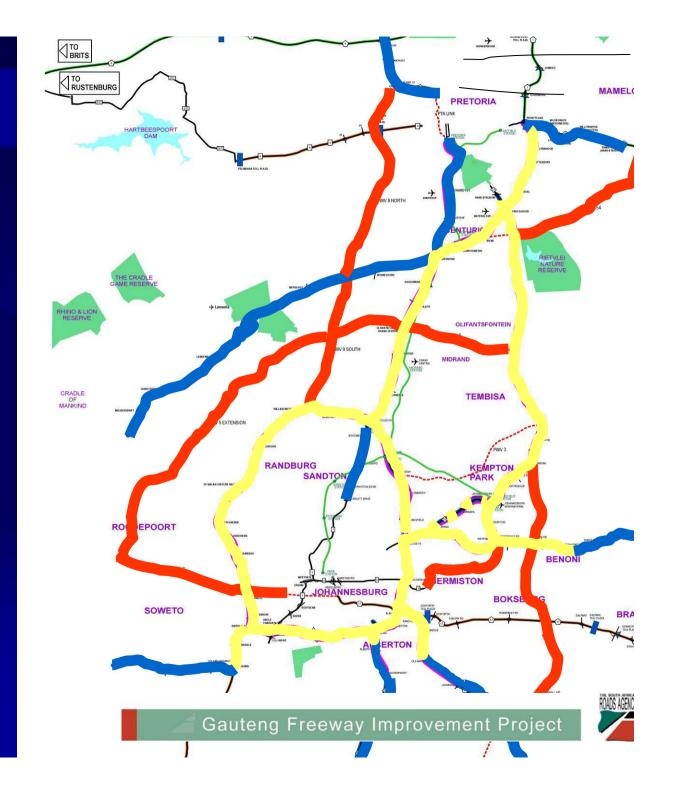
PLANNED LANE ADDITIONS: 185 km (2010)

FUTURE UPGRADES: (223 KM)

PLANNED NEW ROUTES:

158 km

FINAL SCHEME: 561 KM



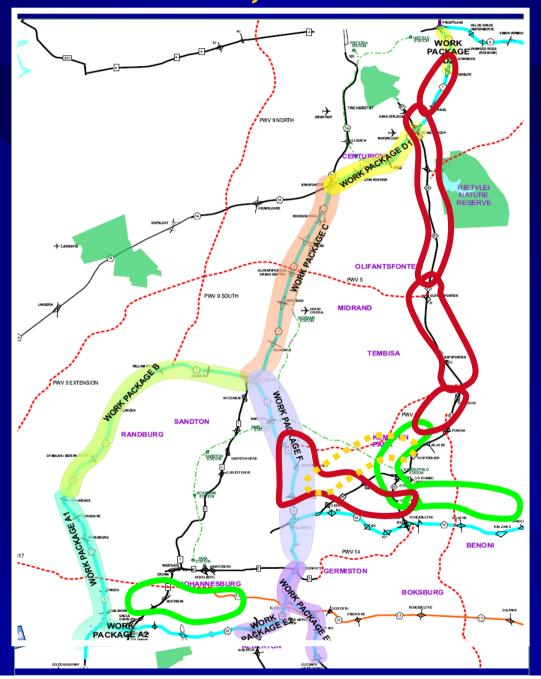
### FREEWAY ITS NETWORK

SANRAL ITS
Network –
Implemented
(210 km)

Expansion

**JRAITS** 

### GFIP PHASE 1 – 185 km, ±R15 bil



### PROJECT PROGRESS

- SANRAL awarded tenders to the amount of R14,5 b (excl) up to Aug 08 (Phase 1)
- Construction commenced: June 08
- Construction milestone lane widenings completed prior to 2010
   World Cup (suspension of all works for 6 weeks during event)
- Specific completions for WC 2010:
  - R21 Pomona to Hans Strydom I/C
  - N1 Diepkloof to 14th Ave
  - N1 R21 to Atterbury

### LOFTUS PRECINCT: ROAD UPGRADES





### Hospital Bend Pre Selection Upgrade Scheme



### **DURBAN**

- Stadium opening Nov 09
- Road projects finish May 2010
- La Mercy scheduled for operation 1 May 2010
- Operational plans presently being rolled out

### 5. OTHER TRANSPORT FACILITIES

- Airports largely upgraded/operational ORTIA excellent, Cape Town new terminal opened 7 Nov 09, La Mercy May 2010
- BRT Johannesburg operational, other cities imminent, Cape Town only 2010 service
- Gautrain? JvdM: Airport link "we can make it" Will they?
- Multi modal facility Bfn not completed by June 2010
- Mixed success with completion







### 6. OPERATIONS

- Host Cities implementing Ops Plans at present
- Coordination Host Cities/2010 OC/NDOT taking place
- NDOT presentation operations World Media Function 5/12
- 570 NDOT buses to arrive from now to May 2010
- National signage guide final towards end Nov 09
- WC lack of funding for operational implementation?
- Funding nationally an issue

### TSHWANE: PROGRESS (1)

### Stadium:

- Complete, new seats end March 2010
- Minor upgrade of walkways/shuttle pick up points under construction
- Lighting at parking sites being upgraded

### Roads projects:

- Duncan completed
- Pretorius/Schoeman completed Dec. 2009
- Charles April 2010

### TSHWANE: PROGRESS (2)

### Other transport facilities

- Wonderboom Airport: Upgrades completed
- Pretoria Station overlay to function as regional transport hub end April 2010
- Concern rail mode not properly utilised

### Transport operations

- TOP updated
- Joint Transport Operational Command Structure to be established under Loftus Stadium VOC structure
- Tpt Info provided for Host City/Prov/NDOT web sites in time for 4 Dec 09 final draw

### 7. ARE WE READY?

- Stadia Construction fine Supporting services?
- Roads Projects Major improvements done
   Not all complete
- Other facilities Airports major improvements
   Gautrain?
   PRASA facility improvements, revised schedules, rolling stock?
- Operations Biggest challenge

   Funding for operations now limited?
   Training
   Coordination/cooperation?
   National guidance?

### **BOTTOMLINE**

- Infrastructure Stadia should be 100%
  - Roads should be 95% (of planned completion)
  - Other should be 90% (of planned completion)

- **Operations** Strong efforts still required
  - Pub tpt not 1<sup>st</sup> World level unrealistic expectation
  - Potential serious risks (e.g. Funding, MBT)
  - Could approach 100% (to local standards)



