

South African Pavement Design Method (SAPDM)

Revision Status Report

27th RPF Meeting

21 May 2014

L Kannemeyer



Aka GODZILLA







SAPDM Revision - Historical Overview

- Process initiated at RPF -May 2005
- R&R framework November 2005
- Pavement Performance Information System (LTPP)
 - Material Classification Concept
 - Pavement Number Concept (PN)
 - 50 Projects Completed February 2008
 - 11 Stabilized Projects Added February 2008
- Mechanistic-Empirical Analysis System (MEAS)
 - Phase 1 Develop Detailed Project Briefs November 2006
 - Phase 2 Inception Phase (22 Projects) July 2007
 - Peer Review Phase 2 Reports November 2007
 - Additional SANRAL Requirements December 2007
 - Appointment of Main Service Providers September 2008 (5 year)
 - CSIR Built Environment
 - Pavement Modelling Corporation
 - SC Van As Traffic Engineering
- SAPDM Website (www.sapdm.co.za) May 2009



SAPDM Revision - Progress To Date

Reports

- Nov 2009 = 8 Reports
- May 2010 = 21 Reports
- Nov 2010 = 30 Reports
- May 2011 = 43 Reports
- Nov 2011 = 56 Reports
- Nov 2012 = 77 Reports
- May 2013 = 88 Reports
- Nov 2013 = 102 Reports
- May 2014 = 112 Reports

Field Trials

- Environmental = 41 Sites Completed
- Experimental Sections
 - R35 Stabilisation = Oct 2012 Monitoring Ongoing
 - R104 Instrumented Typical Pavements = Aug 2013 TSD

Surface Seals - In progress, work Started April 2011

Concrete / Block Integration — Complete ?

Economic models/guideline – In Progress (HDM4)



SAPDM Detail Feedback

Title	Presenter
SARDS Software Portal	L Kannemeyer
SAPDM Seal Ageing and Effect on Pavement Life	G van Zyl
SAPDM Modelling Surfacing Seals and Contribution to TRH3	T Milne
SAPDM R104 Experimental Sections: Latest Benchmark Data	W Steyn



South African Road Design System (SARDS)

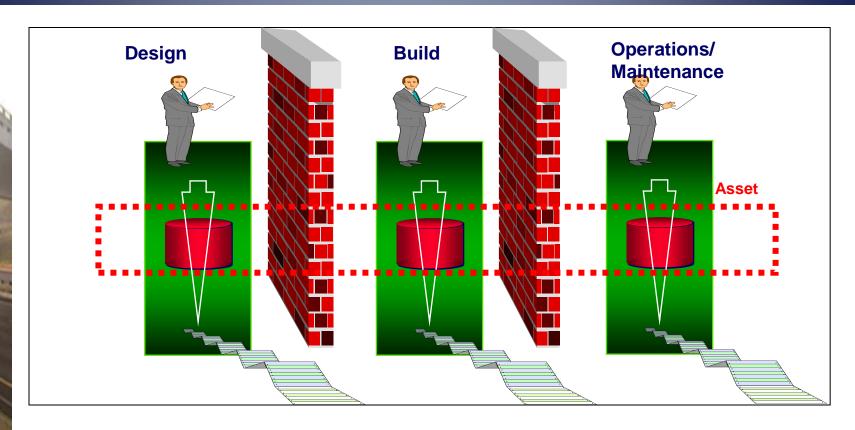
Portal

Why Name Change?

We are not only doing pavement design, but capacity & safety etc as well!



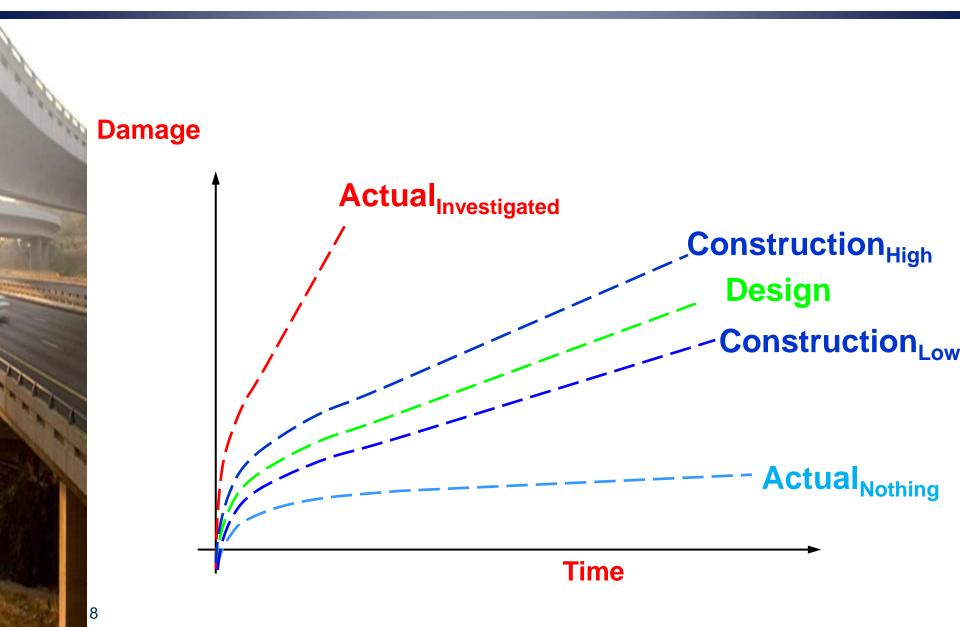
SARDS Software Portal – Why?



- Traditionally Road Authorities are organised according to vertical silos for administrative convenience, this results in vertical walls between silos resulting in authorities losing sight of the complete asset life cycle and focusing on delivery efficiency within each silo (doing the same thing quicker, cheaper).
- We need to ensure electronic flow of data through the life cycle

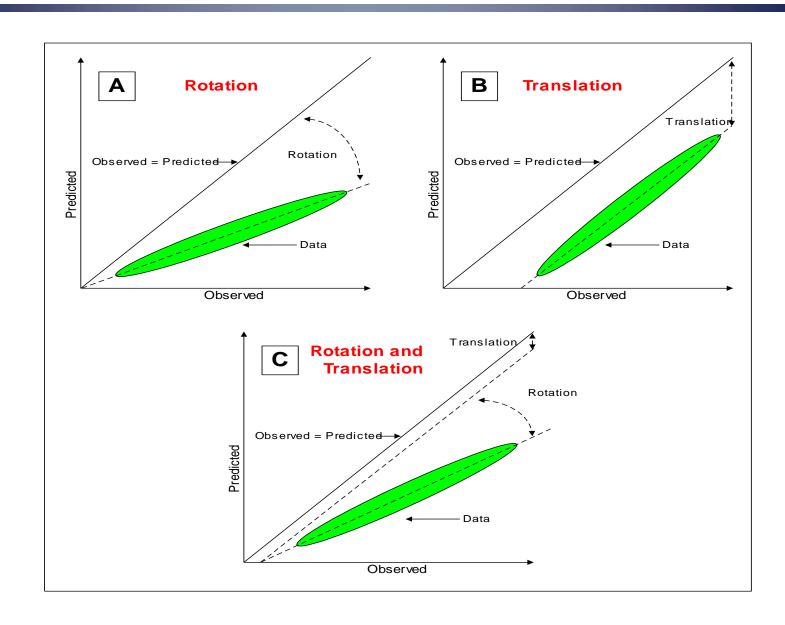


SARDS Portal – Why?



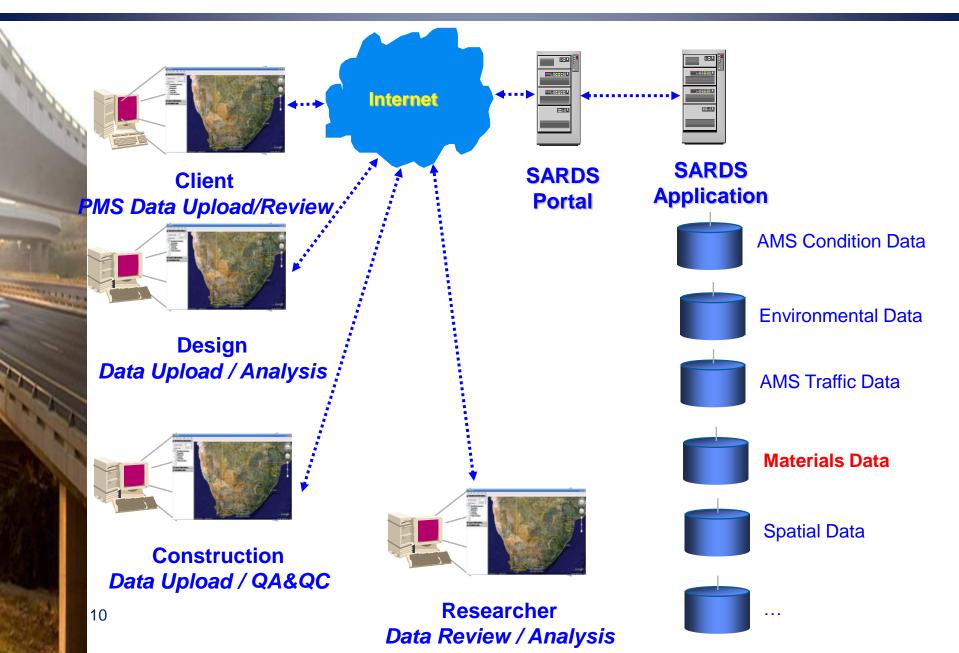


SARDS – Updating of Models



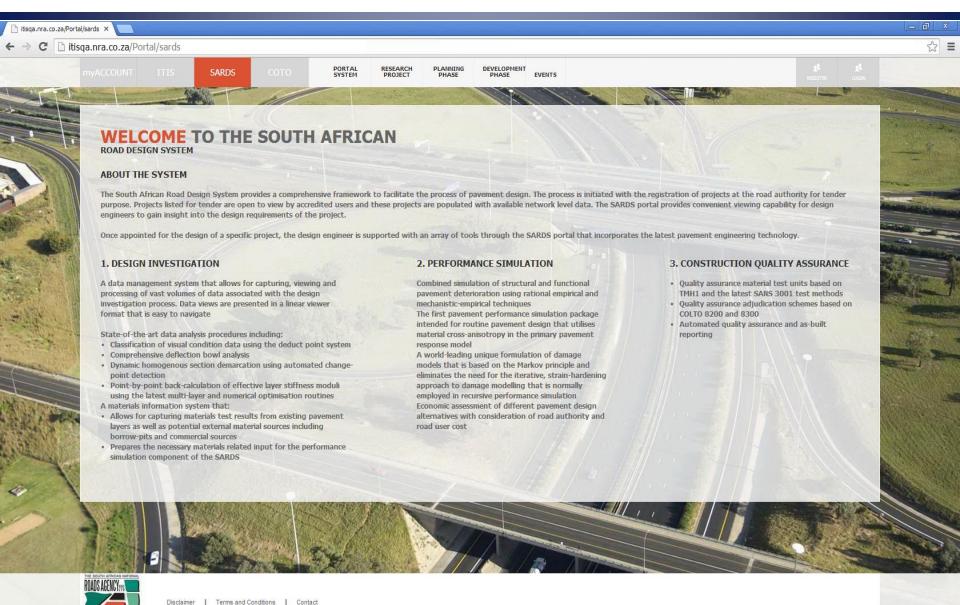


SARDS – Information Flow





South African Road Design System - SARDS

















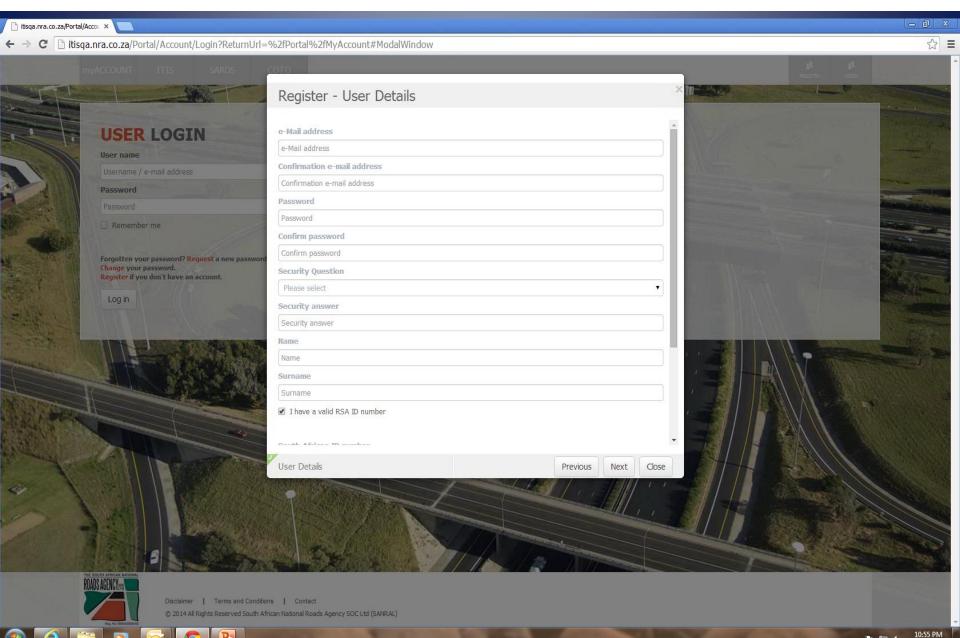


© 2014 All Rights Reserved South African National Roads Agency SOC Ltd (SANRAL)



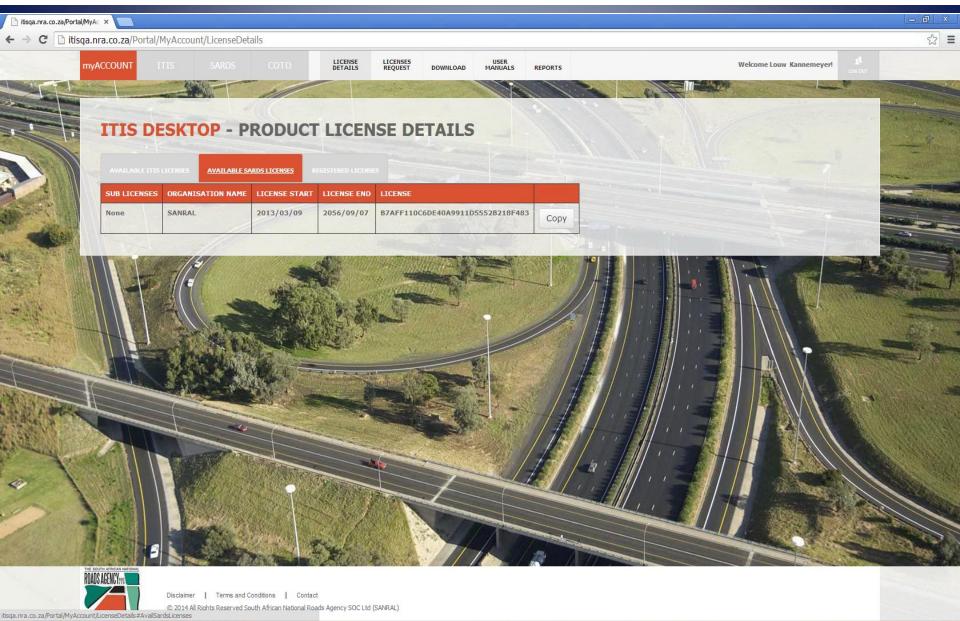


SARDS – User Registration





SARDS – Product Licence Details













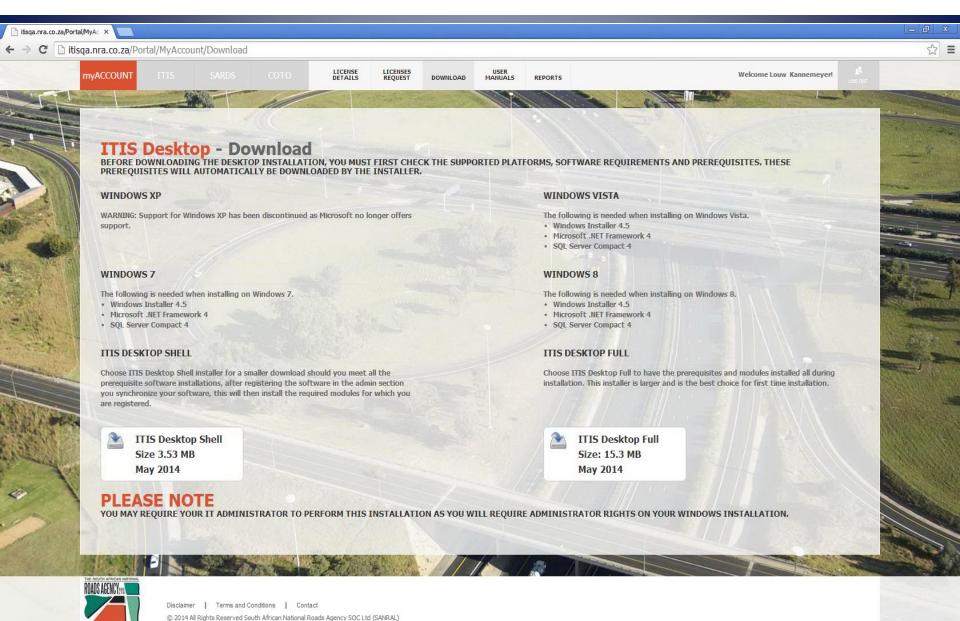








SARDS – Software Download















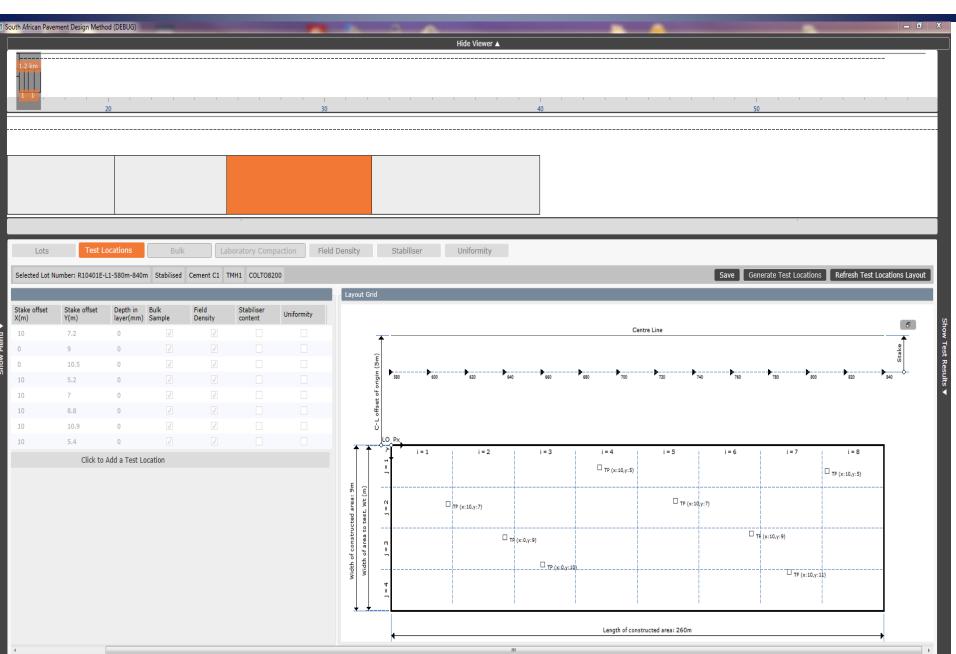






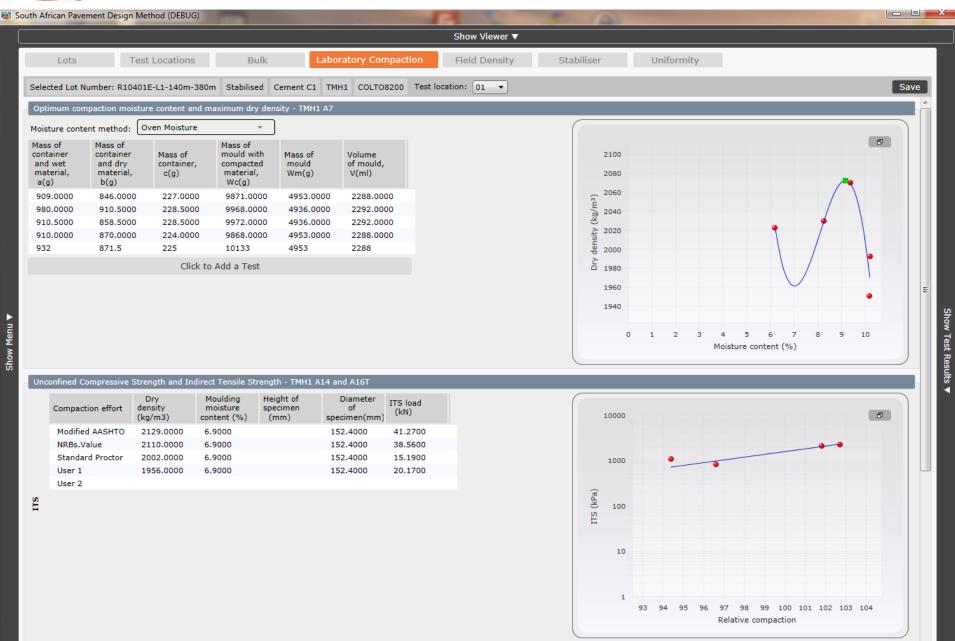


SARDS QA Module – Test Locations



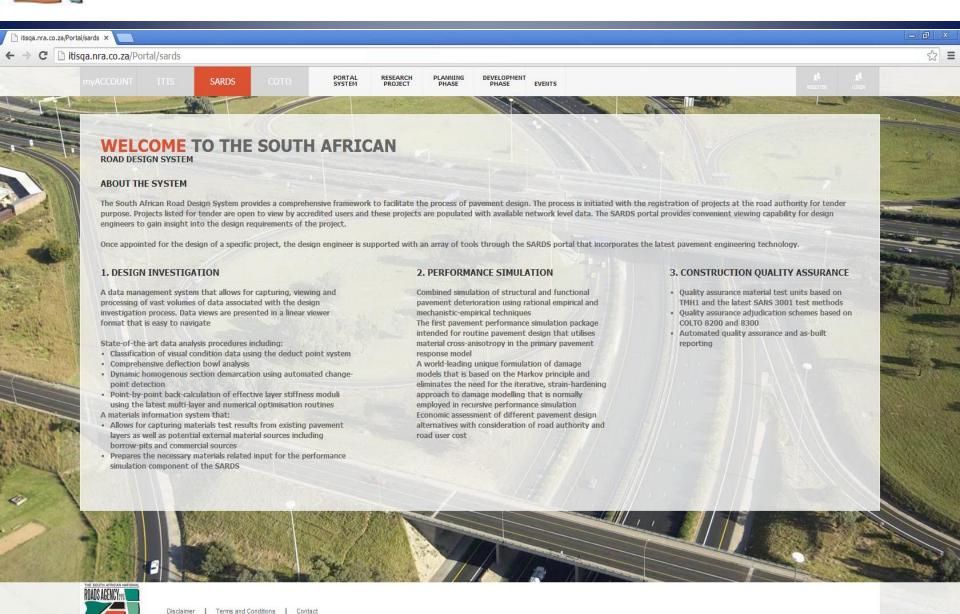


SARDS QA Module - Detail Data / Calculations





ITIS.NRA.CO.ZA





















© 2014 All Rights Reserved South African National Roads Agency SOC Ltd (SANRAL)

