26th ROADS PAVEMENT FORUM November 2013

Maximising Sealwork

Steph Bredenhann

6 November 2013



Research Plan

- Phase 1
 - Current best practice (Winter seals)
- Phase 2
 - Draft Strategy to maximise sealwork
 - Winter seal trial sections
- Phase 3
 - Material specifications & Winter seal guidelines
 - Monitor winter seal trials
- Phase 4
 - Distribute and collate feedback from industry



Phase 3 - Status

- Appropriateness of COLTO
- Testing protocols
- Study tours
- Workshops (internal and SAT)
- Interim report

Internal SANRAL workshop 21st Nov 2013 in Pretoria

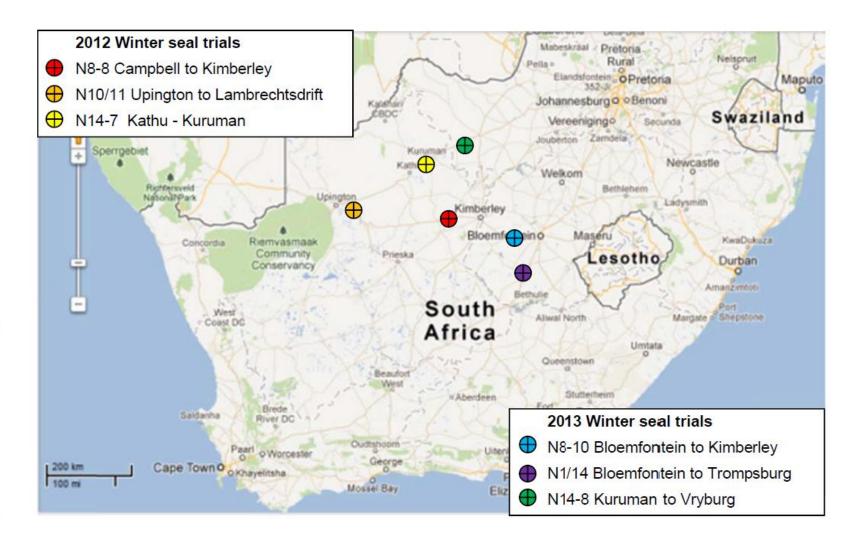


Phase 3 Report

- Summarise trials
- Lessons learnt
- Recommendations
- Current specifications
 - Appropriate aggregate specifications
 - Shortcomings binder specifications
 - COLTO specifications
 - SANRAL pro-forma



Trials



Typical trial combinations



Climate



Climate data is collected continuously on site



Reliable equipment



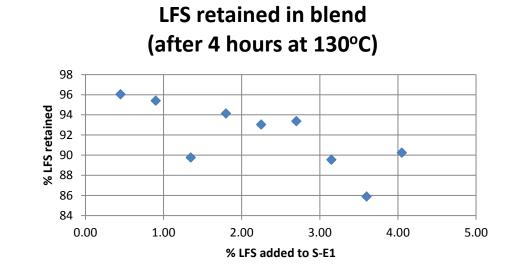
Calibrate equipment



Reg. No.1998/009584/06

Loss in solvents during transport

- Concerns were raised that cutters are lost during transport
- Laboratory tests showed in figure (4 hrs)
- Question arises: rather cut back on site?





Blending on site



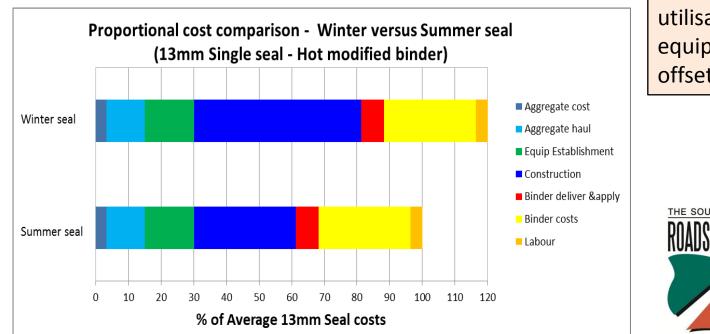
- Establish a plant on site
- Used MC30 as cutter
- Specs for MC30 in place
- Expensive operation

Safety: Procedures were developed to blend on site – currently being improved by SABITA



Cost Implications

- Approximately 20% to 30% more compared to summer sealing
 - Waiting for road surface temperatures
 - Waiting for emulsion to break
 - Waiting for proper adhesion to develop
 - Waiting for fog spray to reduce tackiness



But higher utilisation of equipment will offset cost



Precoating with emulsion

- Wet stockpile about 1 ½ hour before mixing otherwise emulsion is absorbed by dust without coating the stone
- Mixing 12 l/m³ (diluted 50%) of stone using frontend loader
- Emulsion takes a long time to break in the stockpile therefore stockpile needs be turned once a day for a week
- Both SS60 and CAT65 used, CAT65 "tacky" and formed lumps, but didn't clog chip spreader
- Precoating with SS60 proved to "cheaper" than using Colcote
- Sections done with SS60 could be opened earlier to traffic
- Far less pick-up



New developments

- Pull-out test
- Better adhesive test to replace Riedel & Weber
- Simple test to determine binder properties at low temps
- OHS guidelines for blending on site (SABITA)
- High viscosity emulsion for steep gradients (New Zealand)





Research

- Full frequency sweeps at CSIR
- Properties of recovered binder and ascertain how cutter really evaporated
- Bitumen Bond Strength (BBS) tests at Stellenbosch University
 - Aggregate types
 - Binder types
 - Precoating fluids
 - Curing periods
 - Temperature variation (can 25 °C base temp be reduced?)
- Sweep test



Way forward

- Finalise Phase Report (work document)
- SANRAL workshop 21st November 2013
- SAT workshops
- Distribute final report





Next generation of engineers!

Thank you for your attention

AUS ABEINGY SOC

THE SOUTH AFRICAN NATIONAL